

Gyrostat Capital Management Pty Ltd ACN 138 219 002 AFSL 452 917 Web: gyrostat.com.au Tel: 03 8678 1742

Address uncertainty through portfolio construction - diversified non and low correlated assets

Solutions for: Equity income (absolute return benchmark) and Australian and international equities (Vs index)

- 5 investment classes: Each class is designed to be added to balanced portfolios to reduce portfolio risk and increase income

Risk Managed Investing -

Protection always in place (dynamically hedged as per global best practice)

Returns designed to increase with market volatility:

Income paid quarterly from dividend pass through and dynamic hedging risk managed overlay

Competitive advantage: Risk managed investing - dynamic hedging - Volatility is our friend!



Each class has a distinctive <u>protection</u>, <u>returns</u>, and <u>income</u> characteristics

DEFENSIVE (Benchmark: Absolute Return)			GROWTH (Benchmark: Index)		
Cash	Bonds	Fixed Interest Alternatives	Australian Equities	International Equities	Growth Alternatives
		Class A * Class B **	Class C^ - Australia	Class E^ - Global	Class D^ - Hong Kong

^{*} Absolute Return Income Equity Class A

Class distinctive feature:

Class A: Returns increase on large market falls (downside tail always in place). Income cash rate + 3% pa (min)

Class B: <u>Income</u> cash rate + 6% pa (minimum) protect on large market falls

Class C,D,E: Protection mitigates losses on major market falls Vs class specific index



^{**} Leveraged Absolute Return Income Equity Class B

[^] Risk Managed Indexes Class C, D, E

The investment strategy and other key characteristics for each Class of Units are set out below:-

	Gyrostat Absolute Return Income Equity Class A	Gyrostat Leveraged Absolute Return Income Equity Class B	Gyrostat Risk Managed Australian Class C /Hong Kong Class D/Global Equity Class E
Returns objective	6% -8% in trending markets, greater than 8% in changing markets, BBSW 90 + 3% in stable markets	To exceed income distributions over rolling 12 months	Outperform class specific index over rolling 12 months
Income objective	Minimum BBSW 90 + 3%	Minimum BBSW 90 + 6%	To match the class specific index
Protection objective	No quarterly Net Asset Value draw-downs exceeding 3%; includes 'tail hedge' for gains on large market falls	No quarterly Net Asset Value drawdowns exceeding 6%	Protection always in place against major market falls
Benchmark	BBSW 90 + 3%	BBSW 90 + 3%	Morningstar® Australia Index™ Morningstar® Hong Kong Index™ Morningstar® Global Markets Index™
Leverage	The Class may borrow up to 30% of the Class Unit's assets	The Class may borrow up to 100% of the Class Unit's assets	The Class may borrow up to 100% of the Class Unit's assets
Distribution policy	Minimum BBSW90 + 3% pa Paid quarterly.	Minimum BBSW90 + 6% pa. Paid quarterly.	To match the class specific index Paid quarterly.
Class	Absolute Return Income Equity	Leveraged Absolute Return Income Equity	Risk Managed Equity - Holds underlying ETF with 'risk management option overlay
Classification	Highly Defensive – to enhance a fixed income portfolio	Equity Income – to enhance a fixed income portfolio	Australian/Hong Kong/International Equities



Gyrostat Levered Absolute Return Income Equity (Class B)

Purpose:

A global non correlated income fund as part of the 'equity income' component of a portfolio to enhance income in a historically low interest rate environment

Investment Objectives:

Protection: No quarterly NAV draw-down exceeding 6%.

Returns: To exceed income distributions over rolling 12 months

Income: Minimum cash rate + 6% from dividends and risk management profits paid quarterly

Distributions may be higher dependent on the performance of the Class.

Class B buys and holds ASX-20 and International listed equities and options with the relevant exchange as the derivative counterparty.

The Class may borrow up to 100% of Class assets

Class B is a levered version of Class A designed to deliver higher income than Class A with a higher risk tolerance. It seeks to generate equity income with downside protection always in place. In contrast to Class A it may not necessarily gain from major market falls.

The Class commenced operations on 13 April 2021.



Why consider risk managed investing?

Our flagship class A has a track record exceeding 10 years with no quarterly drawdown greater than a pre-defined 3% limit and returns increasing with volatility

1 Feb 2020 to 31 March 2020: Gyrostat + 9.1% **ASX200 - 26.8%**

Portfolio construction can reduce undesirable volatility and large negative shocks through including diversified non correlated assets.

- Many portfolios are no longer diversified non correlated as a result of zero bound or negative interest rates
- > Stock markets are 'late cycle' and expensive by most valuations metrics. Most corrections of >30%-50% occur within 6-12 months and typically within an 8 year cycle; we are now at year 13 which is the longest since 1929
- > Historical drawdown losses with traditional balanced and diversified portfolios did not protect as well as expected



Diversification out of equities into the asset classes did not protect portfolios as well as expected



Investment cycles – major sell offs a <u>regular and hazardous</u> part of the investment cycle

The graph shows the extent of falls from peak to trough, the duration of the fall, and time taken to recover to pre fall highs.

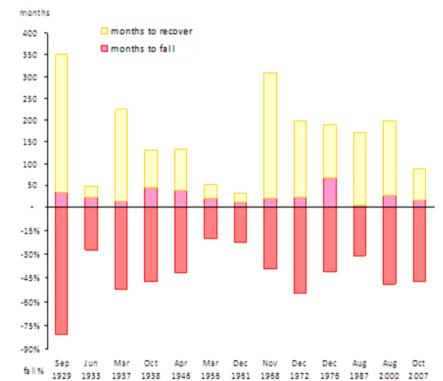
Most corrections occur within 8 years, now at year 14, longest on record is 14 years

S&P 500 Index - 90 Year Historical Chart: Peak to trough falls > 20%, duration of falls, time to recover to pre fall levels

Source: http://www.macrotrends.net/2324/sp-500-historical-chart-data

April 9, 2021: Where we are in the investment cycle – historical perspective

https://www.cmgwealth.com/ri/on-my-radar-the-problem-with-too-much-leverage/

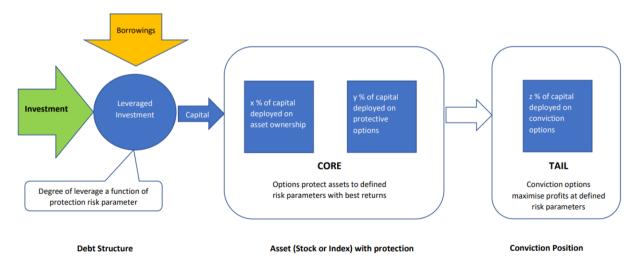




What is 'global best practice' for dynamic risk managed investing?

Five global papers reviewed - two key themes emerge:

- > Structure protection between 'core' (normal market conditions moderate corrections) and 'tail' (extreme market corrections)
- Use dynamic downside protection, not buy and hold protection



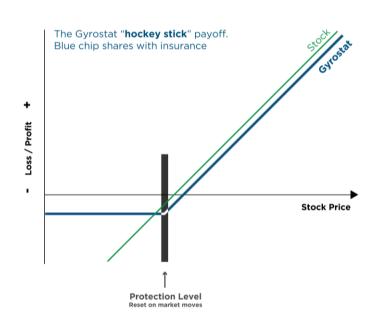


Stock and core protection

Buy and hold blue chip shares with protection on the Australian Stock Exchange (and international exchanges).

Set amount of protection - to always participate in the upside with minimal capital at risk.

Reset the protection level on market moves for risk-return profile to match stock view - if the share price rises, increase protection level, on falls reduce protection level.



'Global best practice'
Stock and core

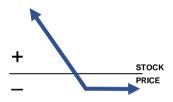


How we make money – Absolute Return and Leveraged Absolute Return units

Varying the investment recipe between 'core' and 'tail' protection to adjust risk-return payoff


Stocks are ranked based on fundamental and technical analysis

Stock risk-return profile is re-set to match view



Large falls

- Options extra protection sold
- 'Conviction' short at a defined cost with large upside



Range bound

- Option trading from re-setting protection levels
- Buy options 'low' and 'sell' high



Rising trend

- Stock price gains
- Re-set protection level high to 'lock in' gains



Class B based on Class A investment approach and track record

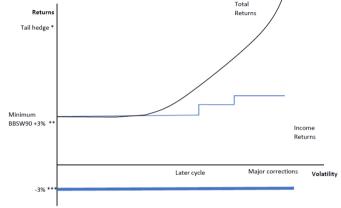
Gyrostat Absolute Return Income Equity Class A:

- ➤ 10 year track record no quarterly downsides exceed -3% (predefined risk tolerance)
- > Reliable income even if dividends are cut
- > Returns increase with volatility (track record)

Proprietary systems identify volatility skews for lowest cost protection within defined risk parameter always in place

1 Feb 2020 to 31 March 2020: Gyrostat + 9.1% **ASX200 - 26.8%**

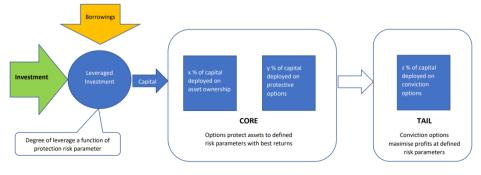
Class B: Increased leverage, less tail



- * Tail hedge always in place for large gains on large market falls
- ** Funded by pass through of ASX20 dividends

Conviction Position

*** Hard risk parameter, no quarterly capital drawdowns exceed 3%





11

How do you address the traditional view that option based downside protection is expensive?

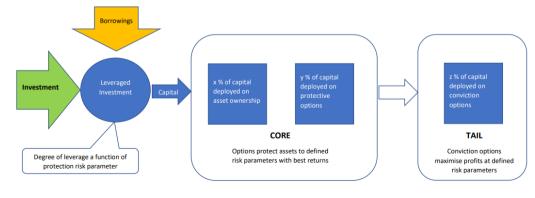
- Dynamic Downside Protection

"A dynamic option replication strategy provides investors with the ability to harvest greater upside potential whilst still providing an ongoing level of downside protection." p.7

"Through a dynamic option replication strategy there is the ability to participate in a much larger part of the potential upside thus reducing the opportunity cost of implementing a downside protection strategy." p.8

"Dynamic downside protection ... provide access to a payoff profile that has the potential to provide sufficient downside protection without removing too much upside potential." p.19

Russell Research - Dynamic Downside Protection - March 2014 report





Conviction Position

Competitive advantage – dynamic hedging through proprietary systems

The Fund's distinctive feature is having downside protection, through options hedging, in place at all times.

"Cost effective" protection from:

- Identification of lowest cost alternative for a defined risk (implied volatility alpha)
- Adjust /Re-set risk-return payoffs with market moves (underlying stock/ETF and option markets) "dynamic hedging"

Proprietary systems have:

- Detailed understanding of the current term structure and volatility smile of options market (enabled by technology direct interface with the ASX and international exchange options market) ability to adjust 'options overlay' depending upon current term structure and volatility smile of options
- Analyse the data in real time and combine stock with ASX (and international exchange) options to meet class investment objectives
- Strategies to implement throughout the investment cycle and changing conditions in the level of implied volatilities within the options market
 - Bought put options
 - · Put option spreads
 - Collars (partial)
 - Bought and written call options
 - Put spread collars (partial)



Target Market

- Dealer Groups, particularly those focused on pre and post retirees
- Lower and moderate risk 'model' portfolios –asset consultants and dealer groups
- ➤ Wholesale platform availability: Netwealth, Powerwrap, Mason Stevens
- Accounting practices with own AFSL
- Managed Discretionary Account advisers: through our MDA partner Harbourside
- Philanthropic investors: cash rebates directly to your designated charity
- SMSF: online investment without the need for any forms in most cases

The Fund is offered under Product Disclosure Statement and has converted to a registered scheme from July 2021.



To summarise

- Portfolio construction to address uncertainty and avoid regret
- Risk managed solutions for: Equity income (absolute return benchmark); and Australian and international equities (Vs index)
- Adapt to the changing 'late cycle' investment climate -highly indebted historic low interest rates heightened geopolitical uncertainty

"You've spent so much time putting it all together – what's the point if it is going to fall apart on major market falls.

"You can do nothing, or you can do something" – Ben Feldman



Key Personnel

The senior management team of Gyrostat Capital has extensive experience domestically and globally, as investors, as non-executive directors, and as senior management in funds management, private equity, industry, investment banking, and equity research.

Craig Racine- Managing Director, Chief Investment Officer

BCom, LLB, MAppFin, PGDip (Int Fin)

Craig Racine has over 25 years experience, at senior executive and directors' roles, within finance and business development. He has been an investor for the past 12 years, and is the founder of Gyrostat Capital Management. Previously his senior management experience includes Executive Director at The Asian Infrastructure Trust (Hong Kong) with lead investors International Finance Corporation, Asian Development Bank, Soros Funds Management, Frank Russell Investments, and AMP Capital. He was a Managing Director at ING Barings (Asia). He has extensive domestic and international experience, having held senior executive positions in private equity, investment banking, equity research and industry. He began his career in the chartered accounting industry. He has held Board positions in multi-national companies in China, India, Indonesia, The Philippines, Pakistan, and globally.

Peter Clifton BE, MBA, MIEAust, MAICD-

Chairman, Board of Directors

Peter Clifton has over 30 years experience, both within Australia and internationally, at senior executive and director roles, primarily in the information technology and telecommunications field. He has advised a wide range of companies including Leightons, KPMG, the Asian Infrastructure Trust (Hong Kong), ING Barings (Hong Kong) and the Victorian Government. He has helped establish a number of start-up companies and was on the Board of the ASX 300 listed company Amcom Telecommunications 1999 - 2015. Previously he has held Board positions in companies in India. Sri Lanka, the Philippines, Saudi Arabia and Poland.

Andrew Smith . B.Ec.

Director and Chairman Compliance Committee

Andrew's business career has focussed on finance and the financial markets in the Asia Pacific and the United Kingdom. Utilising the experience gained in his working career, he now holds a number of non-executive and consulting positions. Andrew is also Chairman of Eagle Health Holdings Ltd; Chairman of Aobo Environmental Technology Ltd, Responsible Manager and Chairman of the Project Control Group of Goal Property Group Pty Ltd; and Responsible Manager of Dennis AFSL Pty Ltd.

He was formerly the Managing Director and Chief Executive of the Stockbroking and Corporate Finance group Intersuisse Ltd (now Phillip Capital) between 2000 to 2010. Prior to that, Andrew was Chairman of the Sedgwick Group in the Asia Pacific between 1995 to 2000 and a member of the Group Executive Committee in London. Andrew was also Chairman of XPD Soccer Gear Group Ltd (ASX: XPD) and on the Boards of Elk OrthoBiologics Ltd, Zheng He Global Capital Ltd and on the Board of Advice of Aon Risk Services.

David Barwise • LLB. LLM

Director

David Barwise has over 20 years legal, regulatory and compliance experience within the legal industry in Australia, Europe and Asia (with a focus on managed funds, structured finance, capital markets, banking, asset management and trust and agency services). He was a partner in a leading global law firm for 15 years, a member of its European management board, held a variety of product, client and regional management positions and acted as the relationship partner for a number of global investment and regional banks. He has worked in Australia, London and Singapore. He also holds a variety of post graduate qualifications in law, business, accounting, finance and corporate governance.

Leo Tang, BEng, MSc

Senior Investment Officer

Leo Tang has extensive experience within investment banking, private equity and industry. Previously, he worked as regional analyst in equity research with ING Barings Securities Asia, and in the investment deal team with Asian Infrastructure Fund Advisers, as well as strategic planning specialist with Motorola Asia Pacific.

He is skilled in business analysis, financial modelling, and operational management



The Class C Units, the Class D Units and the Class E Units of the Gyrostat Risk Managed Equity Fund are not sponsored, endorsed, sold or promoted by Morningstar Australasia Pty Ltd. or any of its affiliates (all such entities, collectively, "Morningstar Entities"). The Morningstar Entities make no representation or warranty, express or implied, to the owners of the Class C Units, the Class D Units and the Class E Units of the Gyrostat Risk Managed Equity Fund or any member of the public regarding the advisability of investing in listed equities, exchange traded options, risk managed products or index-linked products generally or in the Class C Units, the Class D Units and the Class E Units of the Gyrostat Risk Managed Equity Fund in particular or the ability of the Morningstar® Australia Index™, the Morningstar® Hong Kong Index™ and the Morningstar® Global Markets Index™ to track general equity and option market performance in the Australian market (in the case of the Class C Units), the Hong Kong market (in the case of the Class E Units).

THE MORNINGSTAR ENTITIES DO NOT GUARANTEE THE ACCURACY AND/OR THE COMPLETENESS OF THE MORNINGSTAR® AUSTRALIA INDEX™, THE MORNINGSTAR® HONG KONG INDEX™ AND THE MORNINGSTAR® GLOBAL MARKETS INDEX™ OR ANY DATA INCLUDED THEREIN AND MORNINGSTAR ENTITIES SHALL HAVE NO LIABILITY FOR ANY ERRORS, OMISSIONS, OR INTERRUPTIONS THEREIN.



This presentation has been prepared by Gyrostat Capital Management Pty Ltd (ACN 138 219 002) Australian Financial Services License No 452917 ("Gyrostat Capital"). References in this presentation to "we", "us" and "our" refer to Gyrostat Capital. The following applies to this document, the oral presentation of the information in this document by Gyrostat Capital or any person on behalf of Gyrostat Capital, and any question-and-answer session that follows the oral presentation (collectively, the "Information"). In accessing the Information, you agree to be bound by the following terms and conditions.

No reproduction: The Information may not be reproduced, redistributed, published or passed on to any other person, directly or indirectly, in whole or in part, for any purpose. The Information is not directed to, or intended for distribution to or use by, any person or entity that is a citizen or resident of, or located in, any locality, state, country or other jurisdiction where such distribution or use would be contrary to law or regulation or which would require any registration or licensing within such jurisdiction. The Information is not for publication, release or distribution in the United States, the United Kingdom, Canada, Japan or in any other jurisdiction in which offers or sales would be prohibited by applicable law.

Background information only: The material in this presentation is general background information about Gyrostat Capital and the Fund. It is information given in summary form and does not purport to be complete. It is not intended to be relied upon as advice to investors or potential investors and does not take into account the investment objectives, financial situation or needs of any particular investor. Investors should consult with their own legal, tax, business and/or financial advisors in connection with any investment decision.

Forward-looking statements: The Information may contain forward-looking statements. Forward-looking statements give Gyrostat Capital's current expectations and projections relating to the Fund's financial condition, plans, objectives, future performance and business. These statements may include, without limitation, any statements preceded by, followed by or including words such as "target," "believe," "expect," "aim," "intend," "may," "anticipate," "estimate," "plan," "project," "will," "can have," "likely," "should," "would," "could" and other words and terms of similar meaning or the negative thereof. Such forward-looking statements involve known and unknown risks, uncertainties and other important factors beyond Gyrostat Capital's control that could cause the Fund's actual results, performance or achievements to be materially different from the expected results, performance or achievements expressed or implied by such forward-looking statements. Such forward-looking statements are based on numerous assumptions regarding the Fund's present and future business strategies and the environment in which [they] will operate in the future. In particular, past performance is not necessarily a guide to future performance. To the maximum extent permitted by law, responsibility for the accuracy or completeness of any forward-looking statements whether as a result of new information, future events or results or otherwise is disclaimed. Gyrostat Capital is under no obligation to update any of the forward-looking statements contained within the Information.

Restricted viewing: This document and its contents may not be viewed by persons within the United States or "U.S. Persons" (as defined in Regulation S under the Securities Act of 1933, as amended (the "Securities Act")). By accessing the Information, you represent that you are a non-U.S. person that is outside the United States. This Information is only made available to persons who are wholesale clients within the meaning of section 761G of the Corporations Act 2001. This publication is supplied on the condition that it is not passed on to any person who is a retail client within the meaning of section 761G of the Corporations Act 2001.

No offer of units: The Information does not constitute or form part of, and should not be construed as an offer or the solicitation of an offer to subscribe for or purchase units, and nothing contained therein shall form the basis of or be relied on in connection with any contract or commitment whatsoever, nor does it constitute a recommendation regarding units. Any decision to purchase units should be made solely on the basis of the information to be contained in the information memorandum produced in connection with the offering of units. Prospective investors are required to make their own independent investigations and appraisals of the basis of the units. The information memorandum may contain information different from the Information.

Market data and updates: No representation, warranty or undertaking, express or implied, is made as to, and no reliance should be placed on, the fairness, accuracy, completeness or correctness of the Information or the opinions contained therein. The Information has not been independently verified and will not be updated. The Information, including but not limited to forward-looking statements, applies only as of July 2021 and is not intended to give any assurances as to future results. Gyrostat Capital expressly disclaims any obligation or undertaking to disseminate any updates or revisions to the Information, including any financial data or forward-looking statements, and will not publicly release any revisions it may make to the Information that may result from any change in Gyrostat Capital's expectations, any change in events, conditions or circumstances on which these forward-looking statements are based, or other events or circumstances arising after the date of this document. Market data used in the Information not attributed to a specific source are estimates of Gyrostat Capital and have not been independently verified.

Disclaimer and limitation of liability: To the maximum extent permitted by law, Gyrostat Capital will not be liable in any way for any loss or damage suffered by you through use or reliance on this Information. Gyrostat Capital's liability for negligence, breach of contract or contravention of any law, which cannot be lawfully excluded, is limited, at Gyrostat Capital's option and to the maximum extent permitted by law, to resupplying this Information or any part of it to you, or to paying for the resupply of this Information or any part of it to you.

