GYROSTAT

Gyrostat Capital Management Pty Ltd ACN 138 219 002 AFSL 452 917

Web: gyrostat.com.au Tel: 03 8678 1742

Designed to protect and benefit in changing markets

Protection is always in place with upside Making money in changing markets including large down markets - when others don't

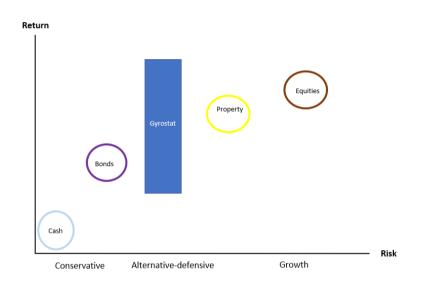
Proven strategy over 9 years

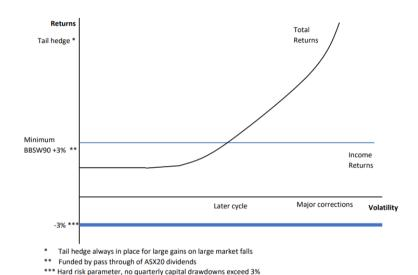
A <u>conservative</u> fund with 'hard' protection <u>always in</u> <u>place</u> with a 9 year track record of no quarterly draw-downs exceeding 3%, regular equity income, and demonstrated returns increasing with volatility levels (with tail hedge in place for large gains on large market falls.)

Equity income in retirement solution for falling interest rates.



"Alternative - defensive" investment characteristics for "late cycle" asset allocation





- 'Late cycle' asset allocations to "alternatives defensive" (~ 7 pc 8.8 pc) can increase portfolio returns and reduces risk
- A 9 year track record of delivering investment objectives returns increasing with volatility levels with no quarterly capital draw-downs exceeding 3 pc.
- Easy to understand investment buy and hold ASX 20 stocks with lowest cost protection always in place to hard 3 pc risk tolerance.



"Alternative - defensive" investment characteristics for "late cycle" asset allocation

"McGregor Asset Consulting has developed a solid level of confidence in the manager's ability to successfully execute on their investment strategy. They have a long history, spanning more than 8 years, and have performed as expected during the various market conditions, in particular volatile markets, where the Fund has protected capital and delivered solid absolute returns. This is the environment where the Fund is expected to perform, and has been the case, providing diversification benefits to long-only equity funds."



'Alternative – defensive' asset class portfolio composition

	Cash (%)	Term Deposit	Capital Secure (%)	Capital Stable (%)	Balanced (%)	Socially Conscious (%)	Growth (MySuper) (%)	Equity Growth (%)	Australian Shares (%)
Asset class									
Equities	0.0	0.0	12.2	24.2	42.0	42.0	52.0	86.0	100.0
Alternatives ^	0.0	0.0	8.8	11.8	14.3	14.3	17.0	14.0	0.0
Real Assets *	0.0	0.0	14.5	16.0	16.0	16.0	16.0	0.0	0.0
Fixed Interest	0.0	0.0	30.5	29.0	20.0	20.0	13.0	0.0	0.0
Cash	100.0	100.0	34.0	19.0	7.7	7.7	2.0	0.0	0.0
	100.0	100.0	100.0	100.0	100.0	100.0	100.0	100.0	100.0
Total Growth Assets	0.0	0.0	25.4	41.8	62.1	62.1	75.0	100.0	100.0
Total Defensive Assets	100.0	100.0	74.6	58.2	37.9	37.9	25.0	0.0	0.0
Sub-asset class									
Australian Equities	0.0	0.0	4.2	8.4	14.5	14.5	18.0	29.8	100.0
International Equities	0.0	0.0	6.1	12.1	21.0	21.0	26.0	43.0	0.0
Emerging Markets	0.0	0.0	1.9	3.7	6.5	6.5	8.0	13.2	0.0
Private Equity	0.0	0.0	0.0	1.6	2.0	2.0	3.0	4.0	0.0
Alternative - Growth	0.0	0.0	0.0	2.8	4.9	4.9	7.0	10.0	0.0
Alternative - Defensive	0.0	0.0	8.8	7.4	7.4	7.4	7.0	0.0	0.0
Infrastructure	0.0	0.0	5.5	6.0	6.0	6.0	6.0	0.0	0.0
Property	0.0	0.0	6.0	7.0	7.0	7.0	7.0	0.0	0.0
Timber	0.0	0.0	2.0	2.0	2.0	2.0	2.0	0.0	0.0
Agriculture	0.0	0.0	1.0	1.0	1.0	1.0	1.0	0.0	0.0
Australian Fixed Interest	0.0	0.0	15.5	15.0	10.0	10.0	6.5	0.0	0.0
International Fixed Interest	0.0	0.0	15.0	14.0	10.0	10.0	6.5	0.0	0.0
Cash	100.0	100.0	34.0	19.0	7.7	7.7	2.0	0.0	0.0
	100.0	100.0	100.0	100.0	100.0	100.0	100.0	100.0	100.0

Growth, capital secure, capital stable, balance allocations late cycle (higher returns than cash/ fixed interest) particularly in more volatile markets (now and next 5 years; also tail hedge for large gains on big market falls.)



Investment Objectives

'Alternative – defensive' asset - combines returns, income and protection at 'hard' 3% always in place Returns are designed to increase with market volatility – raise portfolio returns in more volatile markets

RETURNS

6%-8% in trending markets, greater than **8%** in changing markets, short term bond returns in stable markets.

INCOME

Minimum cash rate + 3% paid semi-annually (currently 5.0% p.a.) from dividends and franking credits.

PROTECTION

No quarterly NAV draw-downs exceeding **3%**

Suitable investors:

- Equity income in retirement: re-allocation to conservative assets from growth through investors life cycle
- Accumulation phase investors: higher returns than cash, fixed interest during investment cycle
- Philanthropic investors: direct cash distributions to designated charity whilst controlling your capital investment.

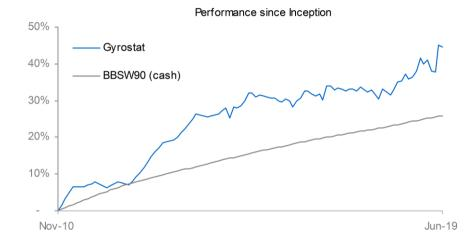


Performance since inception

Buy and hold ASX20 shares with lowest cost protection **always** in place with upside

- **Returns**: Compounded returns 44 % since inception
- **Income:** 5.0% pa from pass through of dividends
- Protection: 9 year track record: no quarterly NAV drawdown exceed 3%

Also includes a 'tail hedge' for gains on large market falls



Track record: Returns increase with volatility levels

Best returns in more volatile conditions 2011, 2013, 2014, 2019 (highest > 11% 2013); short term bond type returns other years



Our specialist expertise - risk managed investing

To have **protection always in place** to maximise returns for a 'hard' defined risk parameter.

To minimise costs:

- Proprietary software identifies options series with great profit potential for a defined cost, exploiting differing levels of implied volatility in the options markets
- "Active management" by buying or selling options with market movements





Applying established approaches to investment risk management

To our knowledge, the Gyrostat approach is not yet available from any other Fund in the Australian market.

In the USA the approach has been successfully applied for nearly 20 years.

3 leading investment banks have adopted similar strategies for their clients in global markets:

"Dynamic downside protection or option replication strategies provide access to a pay-off profile that has the potential to provide sufficient downside protection without removing too much upside potential."

https://russellinvestments.com/-/media/files/au/campaigns/cps/r rpt res_protection_v1ff_1402.pdf?la=en-au

"Put options are often the first defense that comes to mind for investors. These are an explicit insurance contract, guaranteeing protection if market prices fall below the strike price."

 $\underline{\text{https://www.ssga.com/na/us/institutional-investor/en/our-insights/publications/as-the-cycle-lengthens-investors-look-to-hedge-tail-risk-but-at-what-price.html}$

"In a bear market or a painful correction, astute investors in these mutual funds will find a refuge from the storm and a greater chance of substantial profits."

https://www.investopedia.com/articles/investing/020616/3-best-downside-protection-equity-mutual-funds.asp#ixzz55oXufVWr

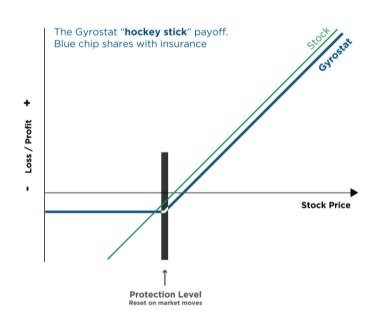


Protection always in place with upside

Buy and hold blue chip shares with protection on the Australian Stock Exchange.

Set amount of protection - to always participate in the upside with minimal capital at risk.

Reset the protection level on market moves for risk-return profile to match stock view - if the share price rises, increase protection level, on falls reduce protection level.



Our maximum quarterly NAV drawdown is 3% since our inception in December 2010

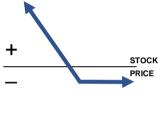


How we make money

Stocks are ranked based on fundamental and technical analysis Stock risk-return


profile is re-set to

match view



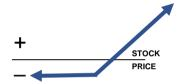
Large falls

- Options extra protection sold
- 'Conviction' short at a defined cost with large upside



Range bound

- Option trading from re-setting protection levels
- Buy options 'low' and 'sell' high



Rising trend

- Stock price gains
- Re-set protection level high to 'lock in' gains



Key features

The key investment risk management features are:

- A financially strong counter-party the ASX for hedging activities
- Transparent mark to market valuations from ASX valuations
- Protection is always in place to a specified absolute risk parameter
- A net buyer or protection with no debt in the fund
- Lower protection costs than existing approaches through option series selection and actively managing the options with market moves (enabled by technological advances and deregulation)
- For a given risk parameter, returns are maximised and re-set with market movements
- Highly scalable solution



'Tail hedge' always in place 'late cycle' for gains on large market falls

The graph shows the extent of falls from peak to trough, the duration of the fall, and time taken to recover to pre fall highs.

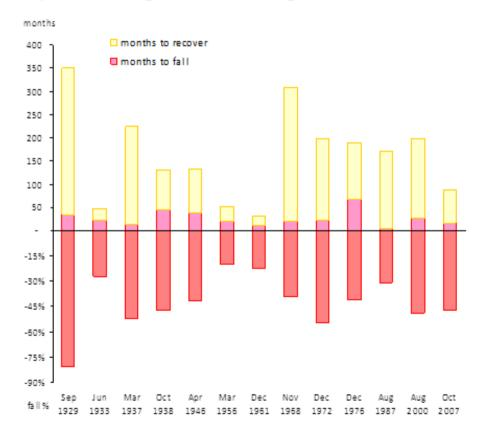
Most corrections occur within 8 years, now at year 12, longest on record is 13 years

S&P 500 Index - 90 Year Historical Chart: Peak to trough falls > 20%, duration of falls, time to recover to pre fall levels

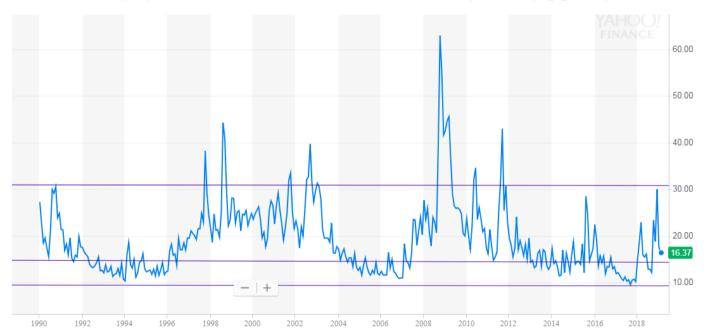
Source:

http://www.macrotrends.net/232 4/sp-500-historical-chart-data





Markets volatility cycles - 'stable' to 'volatile' each 5 years (approx)



'Late cycle' market conditions- uncertainty: geopolitical, liquidity changes with Central Banks adjusting QE policies and interest rates, macro economic indicators and changes in company earnings expectations.



"Alternative - defensive" investment characteristics for "late cycle" asset allocation

"To our knowledge, there are no other **conservative funds** available in Australia/Asia with 'hard' protection always in place and a 9 year track record of no quarterly NAV draw-downs exceeding 3%, regular equity income, and demonstrated returns increasing with volatility levels. (with tail hedge in place for large gains on large market falls)."

McGregor Asset Consulting



Key Personnel

The senior management team of Gyrostat Capital has extensive experience domestically and globally, as investors, as non-executive directors, and as senior management in funds management, private equity, industry, investment banking, corporate law and equity research.

${\bf Craig\ Racine-\it Managing\ \it Director,\it Chief\ Investment\ \it Officer}$

BCom, LLB, MAppFin, PGDip (Int Fin)

Craig Racine has over 25 years experience, at senior executive and directors roles, within finance and business development. He has been an investor for the past 12 years, and is the founder of Gyrostat Capital Management. Previously his senior management experience includes Executive Director at The Asian Infrastructure Trust (Hong Kong) with lead investors International Finance Corporation, Asian Development Bank, Soros Funds Management, Frank Russell Investments, and AMP Capital. He was a Managing Director at ING Barings (Asia). He has extensive domestic and international experience, having held senior executive positions in private equity, investment banking, equity research and industry. He began his career in the chartered accounting industry. He has held Board positions in multi-national companies in China, India, Indonesia, The Philippines, Pakistan, and globally.

Peter Clifton BE, MBA, MIEAust, MAICD-

Chairman, Board of Directors

Peter Clifton has over 30 years experience, both within Australia and internationally, at senior executive and director roles, primarily in the information technology and telecommunications field. He has advised a wide range of companies including Leightons, KPMG, the Asian Infrastructure Trust (Hong Kong), ING Barings (Hong Kong) and the Victorian Government. He has helped establish a number of start-up companies and was on the Board of the ASX 300 listed company Amcom Telecommunications 1999 - 2015. Previously he has held Board positions in companies in India, Sri Lanka, the Philippines, Saudi Arabia and Poland.

Andrew Smith . B.Ec.

Director and Chairman Compliance Committee

Andrew's business career has focussed on finance and the financial markets in the Asia Pacific and the United Kingdom. Utilising the experience gained in his working career, he now holds a number of non-executive and consulting positions. Andrew is also a non executive Director of Eagle Health Holdings Ltd; Responsible Manager and Chairman of the Project Control Group of Goal Property Group Pty Ltd; and Responsible Manager of Dennis AFSL Pty Ltd.

He was formerly the Managing Director and Chief Executive of the Stockbroking and Corporate Finance group Intersuisse Ltd (now Phillip Capital) between 2000 to 2010. Prior to that, Andrew was Chairman of the Sedgwick Group in the Asia Pacific between 1995 to 2000 and a member of the Group Executive Committee in London. Andrew was also Chairman of XPD Soccer Gear Group Ltd (ASX: XPD) and on the Boards of Elk OrthoBiologics Ltd, Zheng He Global Capital Ltd and on the Board of Advice of Aon Risk Services.

David Barwise • LLB, LLM

Director

David Barwise has over 20 years legal, regulatory and compliance experience within the legal industry in Australia, Europe and Asia (with a focus on managed funds, structured finance, capital markets, banking, asset management and trust and agency services). He was a partner in a leading global law firm for 15 years, a member of its European management board, held a variety of product, client and regional management positions and acted as the relationship partner for a number of global investment and regional banks. He has worked in Australia, London and Singapore. He also holds a variety of post graduate qualifications in law, business, accounting, finance and corporate governance. 9 Gyrostat Downside Protection Australian Equities Fund

Leo Tang, BEng, MSc

Senior Investment Officer

Leo Tang has extensive experience within investment banking, private equity and industry. Previously, he worked as regional analyst in equity research with ING Barings Securities Asia, and in the investment deal team with Asian Infrastructure Fund Advisers, as well as strategic planning specialist with Motorola Asia Pacific. He is skilled in business analysis, financial modelling, and operational management.



This presentation has been prepared by Gyrostat Capital Management Pty Ltd (ACN 138 219 002) Australian Financial Services License No 452917 ("Gyrostat Capital"). References in this presentation to "we", "us" and "our" refer to Gyrostat Capital. The following applies to this document, the oral presentation of the information in this document by Gyrostat Capital or any person on behalf of Gyrostat Capital, and any question-and-answer session that follows the oral presentation (collectively, the "Information"). In accessing the Information, you agree to be bound by the following terms and conditions.

No reproduction: The Information may not be reproduced, redistributed, published or passed on to any other person, directly or indirectly, in whole or in part, for any purpose. The Information is not directed to, or intended for distribution to or use by, any person or entity that is a citizen or resident of, or located in, any locality, state, country or other jurisdiction where such distribution or use would be contrary to law or regulation or which would require any registration or licensing within such jurisdiction. The Information is not for publication, release or distribution in the United States, the United Kingdom, Canada, Japan or in any other jurisdiction in which offers or sales would be prohibited by applicable law.

Background information only: The material in this presentation is general background information about Gyrostat Capital and the Fund. It is information given in summary form and does not purport to be complete. It is not intended to be relied upon as advice to investors or potential investors and does not take into account the investment objectives, financial situation or needs of any particular investor. Investors should consult with their own legal, tax, business and/or financial advisors in connection with any investment decision.

Forward-looking statements: The Information may contain forward-looking statements. Forward-looking statements give Gyrostat Capital's current expectations and projections relating to the Fund's financial condition, plans, objectives, future performance and business. These statements may include, without limitation, any statements preceded by, followed by or including words such as "target," "believe," "expect," "aim," "intend," "may," "anticipate," "estimate," "plan," "project," "will," "can have," "likely," "should," "would," "could" and other words and terms of similar meaning or the negative thereof. Such forward-looking statements involve known and unknown risks, uncertainties and other important factors beyond Gyrostat Capital's control that could cause the Fund's actual results, performance or achievements to be materially different from the expected results, performance or achievements expressed or implied by such forward-looking statements. Such forward-looking statements are based on numerous assumptions regarding the Fund's present and future business strategies and the environment in which [they] will operate in the future. In particular, past performance is not necessarily a guide to future performance. To the maximum extent permitted by law, responsibility for the accuracy or completeness of any forward-looking statements whether as a result of new information, future events or results or otherwise is disclaimed. Gyrostat Capital is under no obligation to update any of the forward-looking statements contained within the Information.

Restricted viewing: This document and its contents may not be viewed by persons within the United States or "U.S. Persons" (as defined in Regulation S under the Securities Act of 1933, as amended (the "Securities Act")). By accessing the Information, you represent that you are a non-U.S. person that is outside the United States. This Information is only made available to persons who are wholesale clients within the meaning of section 761G of the Corporations Act 2001. This publication is supplied on the condition that it is not passed on to any person who is a retail client within the meaning of section 761G of the Corporations Act 2001.

No offer of units: The Information does not constitute or form part of, and should not be construed as an offer or the solicitation of an offer to subscribe for or purchase units, and nothing contained therein shall form the basis of or be relied on in connection with any contract or commitment whatsoever, nor does it constitute a recommendation regarding units. Any decision to purchase units should be made solely on the basis of the information to be contained in the information memorandum produced in connection with the offering of units. Prospective investors are required to make their own independent investigations and appraisals of the burists and the nature of the units. The information memorandum may contain information different from the Information.

Market data and updates: No representation, warranty or undertaking, express or implied, is made as to, and no reliance should be placed on, the fairness, accuracy, completeness or correctness of the Information or the opinions contained therein. The Information has not been independently verified and will not be updated. The Information, including but not limited to forward-looking statements, applies only as of September 2018 and is not intended to give any assurances as to future results. Gyrostat Capital expressly disclaims any obligation or undertaking to disseminate any updates or revisions to the Information, including any financial data or forward-looking statements, and will not publicly release any revisions it may make to the Information that may result from any change in Gyrostat Capital's expectations, any change in events, conditions or circumstances on which these forward-looking statements are based, or other events or circumstances arising after the date of this document. Market data used in the Information not attributed to a specific source are estimates of Gyrostat Capital and have not been independently verified.

Disclaimer and limitation of liability: To the maximum extent permitted by law, Gyrostat Capital will not be liable in any way for any loss or damage suffered by you through use or reliance on this Information. Gyrostat Capital's liability for negligence, breach of contract or contravention of any law, which cannot be lawfully excluded, is limited, at Gyrostat Capital's option and to the maximum extent permitted by law, to resupplying this Information or any part of it to you, or to paying for the resupply of this Information or any part of it to you.

